

PASSENGER LIFTS

SINCE 2009



www.reliablelifts.in



"Elevating your Lifestyle"

Vision to Provide Safe and Smooth Vertical Travel Experience

Reliable Lifts elevated itself since 2009 with the vision to provide safe and smooth vertical travel experience. Our lifts are robust and with proper maintenance, built to last. Reliable Lifts is an organization that believes constant improvement is necessary to satisfy our customers, employees and stake holders. Since our inception, Reliable Lifts has been constantly updating every category of lift products and related services. **Reliable Lifts are currently moving more than 2,00,000 people safely every day under every category of our products**.

USP of Reliable lift is that we can execute any kind of complex requirement in any segment of Elevator.

Both our Directors have more than 20 years of rich experience in the field of Elevators.

We deliver on time without compromising quality and we offer 24 X 7 service backup for regular maintenance service for our products. We have dedicated team of experts in electronics and mechanical engineering. Reliable Lifts is committed to be indispensable and the matchless solution for environmental testing. We remain hyper-sensitive to the latest updates for acute projection and continuously improve our professional knowledge and skills.

Our Vision

We aspire to be the most preferred company for all customers by the experience of our unique, creative and sustainable products and trustworthy services.

Our Mission

Experience

The mission of the Reliable Lifts focuses on innovation, positive experiences and corporate responsibility, the sum of which, the company believes, will create Customer Delight.

Passenger Lifts

Reliable Lifts offers all types of passenger lifts like auto door or manually operated doors with variety of aesthetic choices for interior, cabin layouts, flooring and false ceiling.

We can also provide grouping of multiple lifts to reduce the waiting time of the passengers by involving duplexing feature in highrise buildings.

Each lift is fully equipped with the latest safety devices as required as per IS 14665 rule. The door is always provided with a protective edge which will reopen the door if it meets an obstruction while closing; which is fulfilled by full length infrared sensors.



Hospital Bed / Stretcher Lifts



Specific for usage in Hospital for movement of patients and staff. These lifts are designed to move everything efficiently and work 24X7.

These lifts are intended for the carrying of a patient on a standard extended bed together with the necessary staff and equipment.

This lift should have a rated load of 884 Kg to 2400 Kg. Our Lifts are designed to carry the complete Bed with patient smoothly without any jerks for smooth transfer.

Dumbwaiter Lifts

Dumbwaiters carry food and utensils up and down the floors controlled by outer calls to and fro to destinations.

Dumbwaiter Lifts can carry load from 50 Kg to 250 Kg. These lifts have V3F Drive to carry the food smoothly without spilling.

Dumbwaiter Lifts are preferred in Hotel Industry and multilevel Bungalow Homes where the food is catered to large number of people.



Latest Technology used in Passenger Lifts

Geared Motor



- Motor Dimensions for 6 Passengers
 W 400 mm X L 950 mm X H 525 mm (varies as per model's)
- Difficulty in maintaining minimum top clearance as per IS 14665 (Require to maintain top clearance of minimum 1100 mm and 300 mm above motor)
- Motor Weight 350 Kg
- Manual Break Releaser in motor mounted break releaser arm
- Optional Close Loop Circuit required for jerkless and noiseless operation
- Require oil in gearbox
- Roping scheme 1:1 used
- Maintenance cost seems high due to gearbox introduced

Permanent Magnet Gearless Motor



- Motor Dimensions for 6 Passengers
 W 486 mm X L 344 mm X H 357 mm (varies as per model's)
- Easy to maintain minimum top clearance as per IS 14665 (top clearance minimum 1100 mm & above motor 300 mm)
- Motor Weight 120 Kg
- Manual Break Releaser operated easily on extended distance via break releaser cable
- Compulsory close loop system (no jerks & feels smooth ride)
- Oil not required
- Roping Scheme 2:1 used compulsory
- Low maintenance cost

Types of Landing Doors




Manual




MSPC Auto Door -Telescopic



IFG Door



MSPC Auto Door -**Center Opening**



MSPC Small Vision Manual Swing Door



MSPC Small Vision CO Auto



MSPC Small Vision Manual Telescopic Door



MSPC Big Vision CO Auto



SSHL Auto Telescopic



SSHL Auto Center Opening



SSHL Auto Small Vision



SSHL Auto Big Vision

Design Selection



Variants









Variants





Variants







Variants











Variants



Design Selection



Car & Hall Operating Panel

Control System



Harness Communication

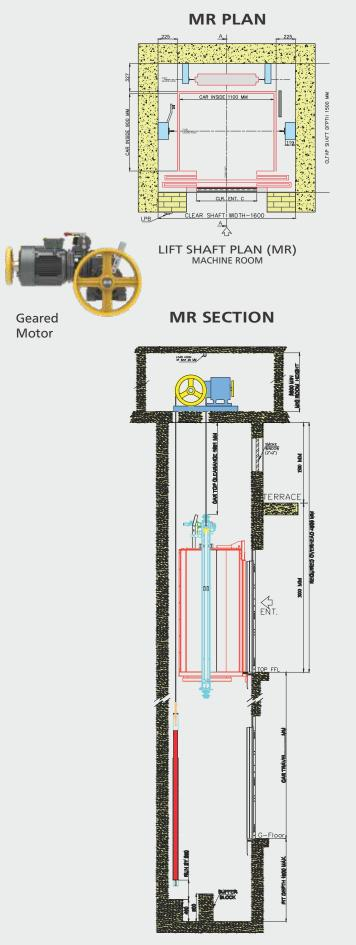
MRL Controllers

Standard Controllers

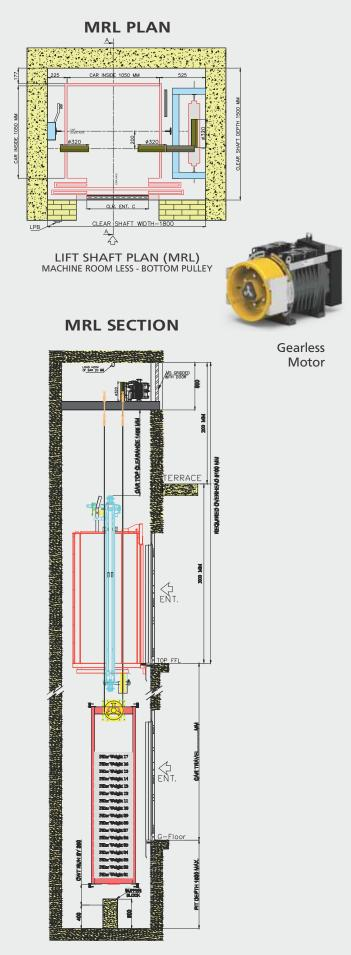


Heavy Duty Controllers

Technical Drawings



MACHINE ROOM LIFTS SECTION A-A



MACHINE ROOMLESS LIFTS SECTION A-A

Lift Dimensions

A) Geared and Gearless Passenger Lifts

| CAPA | CITY | ENTRANCE | SHAF | T SIZE | CAR I | NSIDE | CWT | ОН |
|---------|------|-----------|-------|--------|-------|-------|---------|------|
| Persons | Kg | ENTRAINCE | Width | Depth | Width | Depth | SIDE | Un |
| 4 | 272 | 700 | 1400 | 1400 | 1000 | 800 | | |
| 5 | 340 | 700* | 1550 | 1400 | 1100 | 850 | BACK | 5100 |
| 6 | 408 | 700* | 1600 | 1500 | 1200 | 950 | | |
| 8 | 544 | 800 | 1800 | 1800 | 1050 | 1300 | | 4500 |
| 10 | 680 | 900 | 2000 | 1800 | 1250 | 1350 | | |
| 13 | 884 | 900 | 2200 | 1900 | 1450 | 1450 | LH / RH | |
| 16 | 1020 | 1000 | 2400 | 2000 | 1650 | 1550 | | |
| 20 | 1360 | 1000 | 2400 | 2400 | 1650 | 1900 | | |

B) Hospital Stretcher Lifts

| 13 | 884 | 900 | 1800 2700 | | 1050 | 2200 | LH / RH | 4500 |
|----|------|-----|-----------|------|------|------|---------|------|
| 15 | 1020 | 900 | 2000 | 2700 | 1200 | 2200 | | 4500 |

B-a) Hospital Bed Lifts

| 22 | 1496 | 1200 | 2100 | 3100 | 1300 | 2400 | LH / RH | 4500 |
|----|------|------|------|------|------|------|---------|------|
| 26 | 1768 | 1200 | 2400 | 3000 | 1600 | 2400 | | 4300 |

C) Dumb Waiter Lifts

| N/A | 100 | 800 | 1200 | 1200 | 800 | 900 | N/A | 4500 |
|-----|-----|-----|------|------|-----|------|-----|------|
| N/A | 200 | 800 | 1300 | 1300 | 900 | 1000 | N/A | 4500 |

*Centre Opening Auto Door type and Others are Side Opening Auto Doors

All dimensions in mm

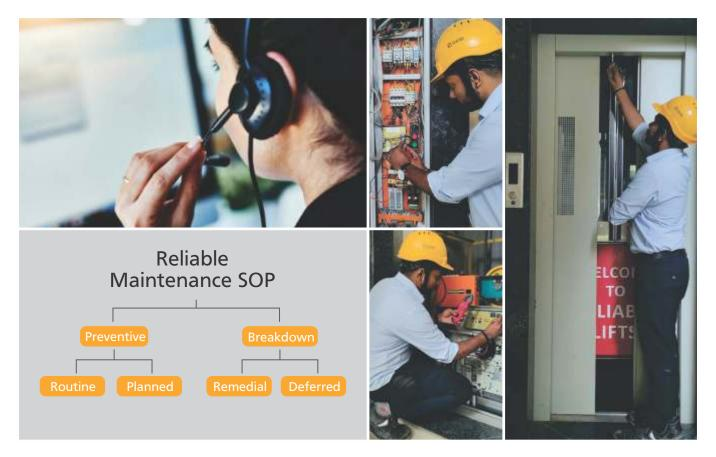
Installation Process

- We have in-house Trained Installation Team.
- Site preparation work is done for each and every jobsite.
- Stage-wise checklist for accurate installation.
- Unique stringent process flow design so that no step is skipped or missed.
- All the processes are monitored and scrutinized from handing over of shaft to handing over of lift to the client.
- Ceremonious handing over of lift and introduction of our service team to the client.



24 X 7 Service Support

- We have in-house Trained Service Team setup
- > 24X7 Call-center for Customer Assistance
- Professional approach and hassle-free service
- Solution oriented approach by giving Quick Customer Satisfaction



Maintenance Process

We have all reports in place. All the Service Team Members follow strict protocol about reporting and taking customers' feedback for our own introspection and overall improvement.

| | Audio | + (0 | ET SUAT | 200 | ING REPORT | - | letter |
|-------------------------------|----------------------------------|--------|-----------|-----|--------------------------------|--------|-------------|
| annual . | Date | mai | a h | -1. | unin fute | | TIME |
| lactor Perise | | | Ohme | | distance in the second second | 4.73 | 44.14 |
| 10.00 | | 1.2.08 | | - | | | |
| land Northe | | 1.1.1 | 1000 | - | | | |
| Intering Print | (R) | 0e : | Nonet. | _ | | | _ |
| Creck P | wine . | | - | | | - | _ |
| | interest . | Table | (Instati- | | Contraction - | - | 1000 |
| 1 mit Room | · Taruntes | N | | n. | Yes and | 1 | |
| 8. (N: OI) | - | 10 | | 12 | Rating Deservation | 2 | |
| 6rine # | all reg | 1.40 | - | 85 | deo Ghug | ~ | - |
| A Made So | | 100 | good | PL. | OR File Mile | 1 | |
| O(0.5) | and the generation of the second | 2 | - | 8 | (but little lating | | |
| a work | | 19 | 12-12 | 80. | Northe Gentlans | 1 | |
| | Dehiling- | 100 | | 87. | its lig Otsewitiye | . 97 | darent. |
| | Childs Caller | . 50 | - | 12 | 308 Anazomian | 1 | Approximity |
| | citter & title mys | | 1 | н | Angen Gaurig | \geq | |
| S. Ant Ger | | 1 | Acted | = | Adult Auto In La Yer | 1 | |
| 12 Stat (M | | | 26.1 | 81 | Jar Deer Tareing | 1 | |
| II. See list | | 40 | dane. | 32 | The date that the | 12 | |
| 12 108-018 | | 1000 | diam'r. | 33 | Taxation polycianal & Televing | 1 | |
| | August Days 10em | ~ | _ | 34. | 00 Jamiig | - | - |
| -3 2He Ru | | 1.47 | - | 19. | P3 (beenig | 1 | _ |
| 16 Mill Ger | | K | | 34 | that associate | - 55 | |
| | opperant. | 1.80 | | 31 | Loss services | 11 | |
| | later Gays Years | 18 | | 181 | Bail Light Rom | 5 | |
| HI Le los | | 1.60 | - | n | Theorit from | | - |
| 20 Incours. | 000 | + | | 49 | IDP Kang Dama | 1 | |

Records of every jobsite are maintained in the Job File. Requirements of the clients and their feedback are well taken into consideration. Client Satisfaction is the Key Parameter.

| Over the | log /2014 Min Varvania Report = 40. |
|--------------|---|
| Sie Nora | Audica Complex Dationage |
| Time is | Jhen AM |
| Chard Northe | Mei Sanhoch, Chauth |
| Cet No | 9622304030 |
| America | Athland Philippe |
| Propius | Call shows FS even with the should |
| Real | Arches war satting dow property |
| | The state of the state of state and state |

Our Esteemed Clients































































Δn

DEVELOPERS

REAL ESTATE DEVELOPERS & E





Corporate Office : RELIABLE LIFTS INDIA PVT. LTD.

Avdhut Complex, Office No. 201/202, 2nd Floor, Near Shree Vitthal Heritage, Ambegaon-Dattanagar Road, Ambegaon Bk, Pune 411 046 Maharashtra, India.

| Our Branches : | Pune | Satara | | Mumbai | | Kolhapur | | Sambhaji Nagar |
|----------------|-----------|---------------|---|---------|---|----------|---|----------------|
| | Sangli | Ratnagiri | I | Solapur | I | Goa | I | Ahmednagar |
| C () N | 00706 556 | 7 07000 40404 | | | | | | |

Contact No. : +91 93706 55647, 87932 42121 Helpline : +91 95954 16916 Email : sales@reliablelifts.in CIN No. : U31104PN2012PTC145281 GST No. : 27AAGCR1232A1ZZ

🌐 www.reliablelifts.in 🛛 🗗 🔽 🔘 🛅 🔼